Fast and Lightweight Path Guiding Algorithm on GPU -Supplementary Material

Juhyeon Kim¹ and Young Min Kim¹

¹Department of Electrical and Computer Engineering, Seoul National University

1. Comparison for Spatial Directional Resolution

Table 1 shows MAE for different spatial, directional resolutions. We only tested our proposed algorithm that using SARSA and optimized rejection sampling. For faster comparison, we halve the image size, so the error value is different from the main paper. Spatial resolution 4 and directional resolution 16 gave the best result, we think that 4 is too small, so used 8 instead for the main experiments.

Table 1: Comparison for different spatial directional resolutions. S
means spatial and D means directional in the table.

S D	32	16	8	4
32	0.0936	0.0564	0.0435	0.0466
16	0.0489	0.0380	0.0367	0.0448
8	0.0376	0.0347	0.0362	0.0443
4	0.0351	0.0344	0.0363	0.0461

2. Equal SPP Comparison

Table 2 shows MAE for equal spp (1024) budget. For BRDF method and quadtree method (MC), error is 0.0645 and 0.0522 each. Note that unlike equal-time budget, SARSA does not give the best result. Another thing to note is that Rej+ gives better results than Rej even though Rej shows a higher light hit rate. This seems because of the error in calculating the normalizing term. Since we use stratified Monte Carlo integration to calculate the normalizing term, if sampling radiance distribution is highly unbalanced it causes a higher error, and mixing uniform function helps to reduce the error.

3. Pseudocode for the Algorithm

We provide pseudocode of our algorithms for several sampling methods. Here, η is a uniform random variable in [0,1], $N(x, \omega, n)$ is a normalizing term, $\int_{\Omega} L_i(x, \omega_i) f_r(x, \omega, \omega_i)(n \cdot \omega_i) d\omega_i$ and $p_{max}(x, \omega, n)$ is $\max_{\omega_i} L_i(x, \omega_i) f_r(x, \omega, \omega_i)(n \cdot \omega_i)$. This value is calculated with stratified Monte-Carlo integration. For diffuse material, this can be memoized with 5D table since $N(x, \omega, n) = N(x, n)$ and $p_{max}(x, \omega, n) = p_{max}(x, n)$.

© 2021 The Author(s) Eurographics Proceedings © 2021 The Eurographics Association. **Table 2:** Comparison for equal spp(1024) budget. For BRDF method and quadtree method (MC), error is 0.0645 and 0.0522 each.

MAE	Sphere	Hemisphere			
MAL	Inv	Inv	Rej	Rej+	
Expected -SARSA	0.0501	0.0466	0.0531	0.0391	
MC	0.0482	0.0495	0.0543	0.0380	
SARSA	0.0504	0.0475	0.0551	0.0392	

Algorithm 1	Invers	ion sampli	ng on her	nispheri	cal domain
-------------	--------	------------	-----------	----------	------------

1:	procedure	INVERSIONSAN	MPLE (x, n, ω)
----	-----------	--------------	-----------------------

2: $v \leftarrow 0$

3: **for** k = 1, 2, ..., N **do**

4: $p \leftarrow L_i(x, \omega_k) f_r(x, \omega, \omega_k) (n \cdot \omega_k) / N(x, \omega, n)$

5: $v \leftarrow v + p$

6: **if** $\eta \leq v$ **then**

7: **return** ω_k, p

1: **procedure** INVERSIONSAMPLE(x, ω)

2: **return** BINARYSEARCH($CDF(x), \eta$)

Algo	rithm 3 Rejection sampling	
1: p	procedure REJECTSAMPLE(x, n, ω)	
2:	while True do	
3:	$\omega_i \leftarrow \text{UniformHemisphere}(n)$	
4:	$p \leftarrow L_i(x, \omega_i) f_r(x, \omega, \omega_i) (n \cdot \omega_i) / N(x, \omega, n)$	
5:	if $\eta < p/p_{max}(x, \omega, n)$ then	
6:	break	
7:	return ω_i, p	

Algorithm 4 Rejection sampling with speed optimization 1: **procedure** REJECTSAMPLEOPT (x, n, ω) 2: $c \leftarrow 1/p_{max}(x, \omega, n)$ $\varepsilon \leftarrow \max(\frac{1-2\varepsilon}{2-2\varepsilon}, 0)$ $p_{max} \leftarrow (1-\varepsilon)p_{max}(x, \omega, n) + \varepsilon u$ 3: 4: while True do 5: $\omega_i \leftarrow \text{UNIFORMHEMISPHERE}(n)$ 6: 7: $p \leftarrow L_i(x, \omega_i) f_r(x, \omega, \omega_i) (n \cdot \omega_i) / N(x, \omega, n)$ $p \leftarrow (1 - \varepsilon)p + \varepsilon u$ 8: 9: if $\eta < p/p_{max}$ then 10: break 11: return ω_i, p

4. Additional Results

In this section, we provide a qualitative result for the other scenes that were not presented in the main paper (Fig. 1, 2, 3).

References

- [DK17] DAHM, KEN and KELLER, ALEXANDER. "Learning light transport the reinforced way". ACM SIGGRAPH 2017 Talks. 2017, 1–2 3.
- [MGN17] MÜLLER, THOMAS, GROSS, MARKUS, and NOVÁK, JAN. "Practical path guiding for efficient light-transport simulation". *Computer Graphics Forum*. Vol. 36. 4. Wiley Online Library. 2017, 91–100 3.

Juhyeon Kim & Young Min Kim / Fast and Lightweight Path Guiding Algorithm on GPU - Supplementary Material




Figure 1: Qualitative result for equal time comparison. Each column refers to standard path tracer with BRDF sampling, our proposed method, our proposed method without rejection optimization, our proposed method without SARSA (expected-SARSA) was used instead as [DK17]) and quadtree based sampling [MGN17] with MC learning.

Juhyeon Kim & Young Min Kim / Fast and Lightweight Path Guiding Algorithm on GPU - Supplementary Material


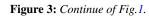


Figure 2: Continue of Fig. 1.

Juhyeon Kim & Young Min Kim / Fast and Lightweight Path Guiding Algorithm on GPU - Supplementary Material

		BRDF	Quadtree	Ours w/o rejection opt	Ours w/o SARSA	Ours	Reference
STAIRCASE-2			-		-		
		and a second	100 m		A STATE	and the second	100
		0.0146	0.0101	0.0178	0.0107	0.0092	MAE
VEACH-AJAR			V.		N.		Y
		0.0747	0.0640	0.2010	0.0772	0.0740	MAE
VEACH-AJAR2		ina de la como					
		0.1233	0.1066	0.1222	0.1323	0.1029	MAE



© 2021 The Author(s) Eurographics Proceedings © 2021 The Eurographics Association.